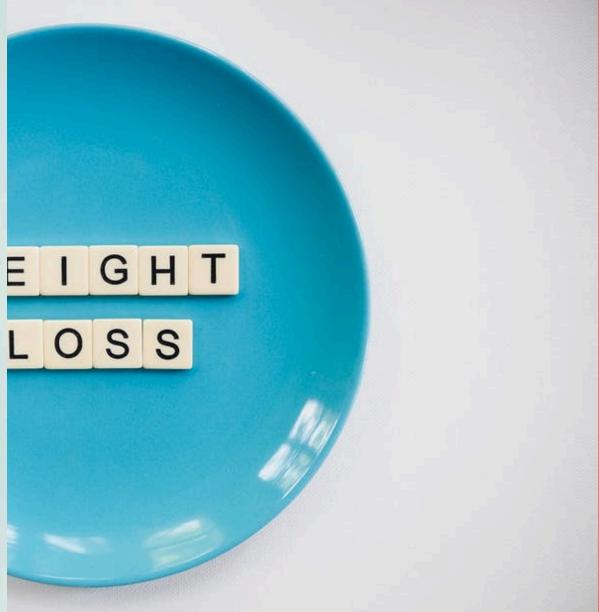
Knowledge, Attitude, and Confidence on the Use of Cognitive Behavior Therapy for Weight Loss and Maintenance among Healthcare Providers

Dr Jamilah Hanum Abdul Khaiyom
Assistant Professor & Clinical Psychologist
Department of Psychology
International Islamic University Malaysia







sity treatment

Objectives

Knowledge

Attitude

Confidence

Use of CBT among Healthcare Providers



Exposed in a Brief Training for Weight Management

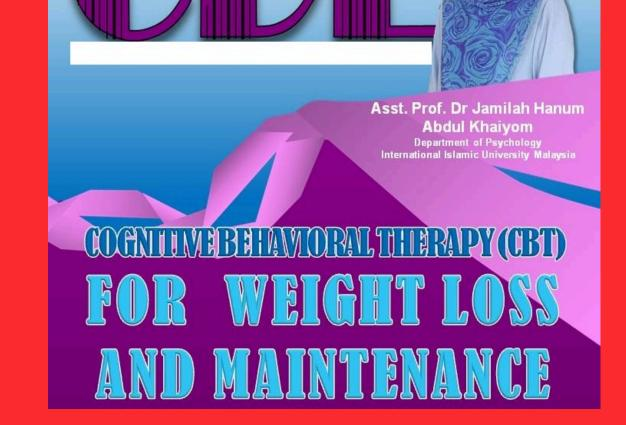
Methodology



36 healthcare providers

- Dietitians
- Medical Officers
- Endocrinologist

- 3 Hours
- Face-to-Face
- Seminar







Methodology

- 1. Introduction to CBT
- 2. CBT & Its
 Relationship with
 Weight Loss &
 Maintenance
- 3. Diet Traps
- 4. Cognitive
 Behavioral
 Strategies to
 Reinforce Weight
 Management




Methodology

16 questions

- Knowledge
- Attitude
- Confidence

Level of Understanding for Each Module





Results (N = 36)

No.	Components	Pre-Score	Post-Score
1.	Knowledge on CBT (11 qs)	121 correct responses	274 correct responses
2.	Attitudes on CBT (2 qs)		
	Psychology & Weight Management	78.6% (Very important) 7.1% (Important) 3.6% (Neutral) 3.6% (Not so important) 7.1% (Not important at all)	92.9% (Very important) 3.6% (Important) 0%(Neutral) 3.6% (Not so important) 0% (Not important at all)
	CBT & Weight Management	71.4% (Very important) 10.7% (Important) 7.1% (Neutral) 7.1% (Not so important) 3.6% (Not important at all)	92.9% (Very important) 3.6% (Important) 0%(Neutral) 3.6% (Not so important) 0% (Not important at all)
3.	Confidence to Use CBT		
	CBT & Weight Management (Self)	25% (Very confidence) 46.4% (Confidence) 17.9% (Neutral) 7.1% (Not so confidence) 3.6% (Not confidence at all)	42.9% (Very confidence) 53.6% (Confidence) 0%(Neutral) 3.6% (Not so confidence) 0% (Not confidence at all)
	CBT & Weight Management (Patient/Client)	21.4% (Very confidence) 42.9% (Confidence) 28.6% (Neutral) 3.6% (Not so confidence) 3.6% (Not confidence at all)	32.9% (Very confidence) 53.6% (Confidence) 10.7%(Neutral) 3.6% (Not so confidence) 0% (Not confidence at all)

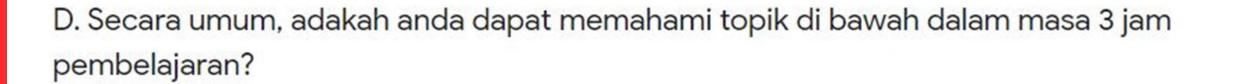
Results (N = 36)

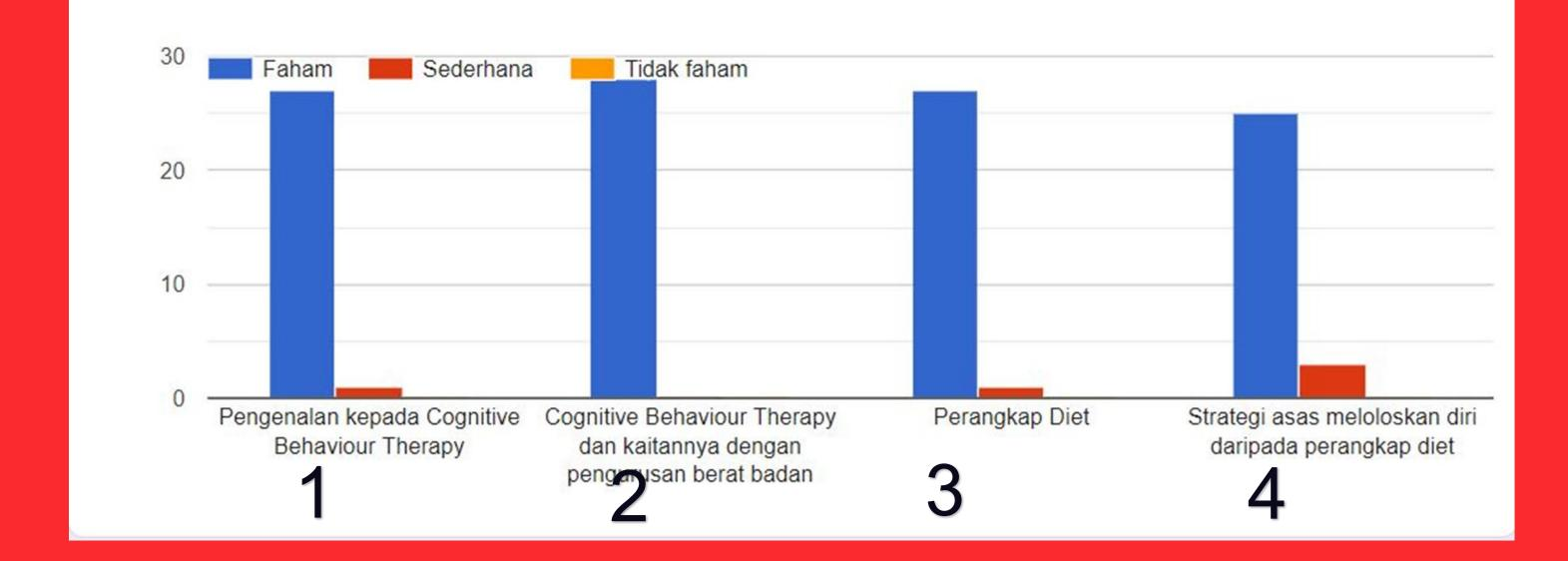
Level of Understanding for Each Module

Understand

Moderate

Did Not








Conclusion



FURTHER TRAINING & ROBUST STUDY NEED TO BE CONDUCTED





Thank You Questions & Answers hanum@iium.edu.my