



Document details

< Back to results | 1 of 1

Export Download Print E-mail Save to PDF Add to List More... >

View at Publisher

Materials Science Forum

Volume 981 MSF, 2020, Pages 258-264

Postgraduate Symposium on Industrial Science and Technology, SISTEC 2019; Kuantan; Malaysia; 22 August 2019 through 23 August 2019; Code 238589

Cytotoxic and anti - inflammatory activities of glycosaminoglycans (GAGs) from selected sea food waste extract on cell lines (Book Chapter)

Idrus, N.H.^a ✉, Azmi, N.S.^a ✉, Zahari, C.N.M.C.^a ✉, Ichwan, S.J.A.^b ✉

^aFaculty of Industrial Sciences & Technology Industry, Universiti Malaysia Pahang, Kuantan, Pahang 26300, Malaysia

^bKulliyah of Dentistry, International Islamic University Malaysia, Kuantan Campus, Kuantan, Pahang 25200, Malaysia

Abstract

View references (24)

Glycosaminoglycans (GAGs) are long unbranched polysaccharide that composed of repeating disaccharide units. They are classified into heparan sulfate (HS), heparin, chondroitin sulfate (CS), dermatan sulfate (DS), keratan sulfate (KS) and hyaluronic acid (HA). During the last decade, demand of GAGs were getting increased due to their potential uses. Vertebrate animal, commonly cartilaginous mammalian tissue, were potential producer of GAGs and have the higher number of biological activities extracted from sea bass waste. Sea bass waste from *Lates calcarifer* was used as the raw material to extract crude GAGs. Different part of sea bass waste such as, gills, viscera and air bladders were used. The higher content of crude GAGs in sea bass waste was used in cytotoxic and inflammatory study. Different concentration of extract GAGs from gills were used ranging between 0.16-20 mg/mL. GAGs from sea bass waste (gills) showed dose-dependent cytotoxic activity towards MCF-7 cell line in lower concentration. Meanwhile, for anti- inflammatory study GAGs from sea bass waste (gills) showed dose-dependent manner and also reduce NO production in LPS-stimulated cells. This research study concluded that, GAGs from sea bass waste are the alternative source that can be used for cancer and inflammation study. © 2020 Trans Tech Publications Ltd, Switzerland.

SciVal Topic Prominence ⓘ

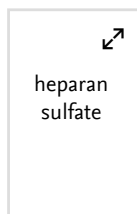
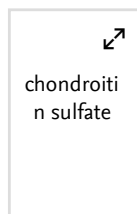
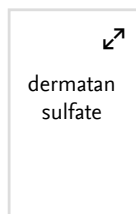
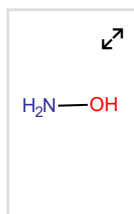
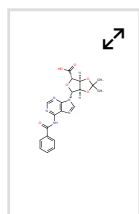
Topic: Glycosaminoglycans | Heparan Sulfate | Glucuronic Acid

Prominence percentile: 13.770



Chemistry database information ⓘ

Substances



Author keywords

Anti-inflammatory

Cytotoxic

Glycosaminoglycans

Sea bass waste

Indexed keywords

Metrics ⓘ View all metrics >



PlumX Metrics



Usage, Captures, Mentions, Social Media and Citations beyond Scopus.

Cited by 0 documents

Inform me when this document is cited in Scopus:

Set citation alert >

Set citation feed >

Related documents

Halal source of medication: Glycosaminoglycan derived medicinal plant

Zahari, C.N.M.B.C. , Azmi, N.S.B. (2016) *International Journal of Applied Chemistry*

An automated mass spectrometry-based screening method for analysis of sulfated glycosaminoglycans

Kiselova, N. , Dierker, T. , Spillmann, D. (2014) *Biochemical and Biophysical Research Communications*

Current therapy and future perspectives for inflammation-associated cancer

Zhang, L. , Cho, C.H. (2012) *From Inflammation to Cancer: Advances in Diagnosis and Therapy for Gastrointestinal and Hepatological Diseases*

View all related documents based on references

Find more related documents in Scopus based on:

Authors > Keywords >

Engineering controlled terms: Cell culture Hyaluronic acid Mammals Sulfur compounds

Engineering uncontrolled terms Alternative source Anti-inflammatory activity Anti-inflammatory studies Chondroitin sulfates Cytotoxic activities Disaccharide units Dose-dependent manner Glycosaminoglycans

Engineering main heading: Food waste

Funding details

Funding sponsor	Funding number	Acronym
	RAGS RDU 131406,FRGS RDU 140131	
Universiti Malaysia Pahang	UMP RDU130308	

Funding text

This paper is based on research supported by Universiti Malaysia Pahang under operation research grant (UMP RDU130308), Ministry of Higher Education for Research Acculturation Grant Scheme (RAGS RDU 131406) and Fundamental Research Grant (FRGS RDU 140131). The authors thank others researcher that involve in this research.

ISSN: 02555476
ISBN: 978-303571664-1
CODEN: MSFOE
Source Type: Book Series
Original language: English

DOI: 10.4028/www.scientific.net/MSF.981.258
Document Type: Book Chapter
Volume Editors: Sutjipto A.G.E.,Zulkifli F.H.,Misnon I.I.
Publisher: Trans Tech Publications Ltd

References (24) View in search results format >

☐ All ☐ Export ☐ Print ☐ E-mail ☐ Save to PDF ☐ Create bibliography

☐ 1 Hassanpour, S.H., Dehghani, M.
Review of cancer from perspective of molecular
(2017) *Journal of Cancer Research and Practice*, 4, pp. 127-129. Cited 39 times.

☐ 2 Siegel, R.L., Miller, K.D., Jemal, A.
Cancer statistics, 2016 [\(Open Access\)](#)

(2016) *CA Cancer Journal for Clinicians*, 66 (1), pp. 7-30. Cited 17855 times.
[http://onlinelibrary.wiley.com.ezproxy.um.edu.my/journal/10.3322/\(ISSN\)1542-4863](http://onlinelibrary.wiley.com.ezproxy.um.edu.my/journal/10.3322/(ISSN)1542-4863)
doi: 10.3322/caac.21332

[View at Publisher](#)

☐ 3 Hamidon, H., Taher, M., Jaffri, J.M., Tg Zakaria, T.M., Sulaiman, W.M., Susanti, D.
Cytotoxic and anti-inflammatory activities of Garcinia xanthochymus extracts on cell lines
(2016) *Makara Journal of Health Research*, pp. 11-17. Cited 3 times.